CS 193A

Java Review

Variables

- variable: A piece of the computer's memory that is given a name and type, and can store a value.
- A variable can be declared/initialized in one statement.
- Syntax:

- double myGPA = 3.95;
- int x = (11 % 3) + 12;

X	14

myGPA	3.95	
-------	------	--

Java's primitive types

- primitive types: 8 simple types for numbers, text, etc.
 - Java also has object types, which we'll talk about later

Name	Description	Examples
int	integers	42, -3, 0, 926394
double	real numbers	3.1, -0.25, 9.4e3
char	single text characters	'a', 'X', '?', '\n'
boolean	logical values	true, false

• Why does Java distinguish integers vs. real numbers?

Type casting

- type cast: A conversion from one type to another.
 - To promote an int into a double to get exact division from /
 - To truncate a double from a real number to an integer

Syntax:

```
(type) expression
```

Examples:

```
double result = (double) 19 / 5;  // 3.8 int result2 = (int) result;  // 3 int x = (int) Math.pow(10, 3);  // 1000
```

Increment and decrement

shortcuts to increase or decrease a variable's value by 1

```
Shorthand
                       Equivalent longer version
                       variable = variable + 1;
variable++;
variable--;
                       variable = variable -1;
int x = 2;
                       // x = x + 1;
x++;
                        // x now stores 3
double qpa = 2.5;
                        // gpa = gpa - 1;
gpa--;
                        // gpa now stores 1.5
```

Precedence

- precedence: Order in which operators are evaluated.
 - Generally operators evaluate left-to-right.

$$1 - 2 - 3$$
 is $(1 - 2) - 3$ which is -4

But * / % have a higher level of precedence than + −

- Parentheses can force a certain order of evaluation:

$$(1 + 3) * 4$$
 is 16

Spacing does not affect order of evaluation

$$1+3 * 4-2$$
 is 11

String concatenation

• **string concatenation**: Using + between a string and another value to make a longer string.

```
"hello" + 42 is "hello42"

1 + "abc" + 2 is "labc2"

"abc" + 1 + 2 is "abc12"

1 + 2 + "abc" is "3abc"

"abc" + 9 * 3 is "abc27"

"1" + 1 is "11"

4 - 1 + "abc" is "3abc"
```

- Use + to print a string and an expression's value together.
 - System.out.println("Grade: " + (95.1 + 71.9) / 2);
 - Output: Grade: 83.5

Variable scope

- scope: The part of a program where a variable exists.
 - From its declaration to the end of the { } braces
 - A variable declared in a for loop exists only in that loop.
 - A variable declared in a method exists only in that method.

```
public static void example() {
   int x = 3;
   for (int i = 1; i <= 10; i++) {
       System.out.println(x);
   }
   // i no longer exists here
   } // x ceases to exist here</pre>
```

Class constants

- class constant: A value visible to the whole program.
 - value can only be set at declaration
 - value can't be changed while the program is running

Syntax:

```
public static final type name = value;
```

name is usually in ALL_UPPER_CASE

- Examples:

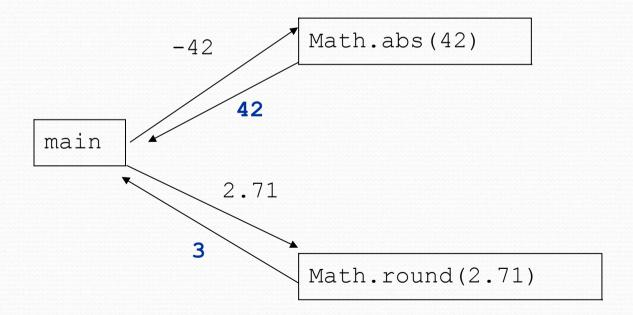
```
public static final int DAYS_IN_WEEK = 7;
public static final double INTEREST_RATE = 3.5;
public static final int SSN = 658234569;
```

Passing parameters

• Declaration: public void name (type name, ..., type name) { statement(s); • Call: methodName (value, value, ..., value); Example: public static void main(String[] args) { sayPassword(42); // The password is: 42 sayPassword(12345); // The password is: 12345 public static void sayPassword(int code) { System.out.println("The password is: " + code);

Return

- return: To send out a value as the result of a method.
 - The opposite of a parameter:
 - Parameters send information in from the caller to the method.
 - Return values send information out from a method to its caller.



Java's Math class

Method name	Description		
Math.abs(value)	absolute value		
Math.round(<i>value</i>)	nearest whole number		
Math.ceil(<i>value</i>)	rounds up		
Math.floor(value)	rounds down		
Math.log10(<i>value</i>)	logarithm, base 10		
Math.max(<i>value1, value2</i>)	larger of two values		
Math.min(<i>value1, value2</i>)	smaller of two values		
Math.pow(base, exp)	base to the exp power		
Math.sqrt(<i>value</i>)	square root		
Math.sin(<i>value</i>)	sine/cosine/tangent of		
Math.cos(<i>value</i>)	an angle in radians	Constant	Description
Math.tan(<i>value</i>)		Math.E	2.7182818
Math.toDegrees(value)	convert degrees to	Math.PI	3.1415926
Math.toRadians(<i>value</i>)	radians and back		
Math.random()	random double between 0 and 2	1	

Returning a value

```
public type name(parameters) {
    statements;
    ...
    return expression;
}
```

• Example:

```
// Returns the slope of the line between the given points.
public double slope(int x1, int y1, int x2, int y2) {
    double dy = y2 - y1;
    double dx = x2 - x1;
    return dy / dx;
}
```

Strings

string: An object storing a sequence of text characters.

```
String name = "text";
String name = expression;
```

Characters of a string are numbered with 0-based indexes:

```
String name = "P. Diddy";
```

index	0	1	2	3	4	5	6	7
char	Р	•		D	i	d	d	dy

- The first character's index is always 0
- The last character's index is 1 less than the string's length
- The individual characters are values of type char

String methods

Method name	Description
indexOf(str)	index where the start of the given string appears in this string (-1 if it is not there)
length()	number of characters in this string
<pre>substring(index1, index2) or substring(index1)</pre>	the characters in this string from index1 (inclusive) to index2 (exclusive); if index2 omitted, grabs till end of string
toLowerCase()	a new string with all lowercase letters
toUpperCase()	a new string with all uppercase letters

These methods are called using the dot notation:

```
String gangsta = "Dr. Dre";
System.out.println(gangsta.length());  // 7
```

String test methods

Method	Description
equals(str)	whether two strings contain the same characters
equalsIgnoreCase(str)	whether two strings contain the same characters, ignoring upper vs. lower case
startsWith(str)	whether one contains other's characters at start
endsWith(str)	whether one contains other's characters at end
contains (str)	whether the given string is found within this one

```
String name = console.next();
if (name.startsWith("Dr.")) {
    System.out.println("Are you single?");
} else if (name.equalsIgnoreCase("LUMBERG")) {
    System.out.println("I need your TPS reports.");
}
```

The equals method

Objects are compared using a method named equals.

```
Scanner console = new Scanner(System.in);
System.out.print("What is your name? ");
String name = console.next();
if (name.equals("Barney")) {
    System.out.println("I love you, you love me,");
    System.out.println("We're a happy family!");
}
```

 Technically this is a method that returns a value of type boolean, the type used in logical tests.

Type char

- char: A primitive type representing single characters.
 - Each character inside a String is stored as a char value.
 - Literal char values are surrounded with apostrophe
 (single-quote) marks, such as 'a' or '4' or '\n' or '\'
 - It is legal to have variables, parameters, returns of type char

• char values can be concatenated with strings.

```
char initial = 'P';
System.out.println(initial + " Diddy"); // P
Diddy
```

char vs. String

- "h" is a String
 'h' is a char (the two behave differently)
- String is an object; it contains methods

• char is primitive; you can't call methods on it

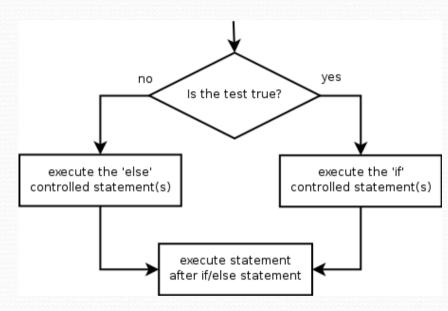
```
char c = 'h';
c = c.toUpperCase();  // ERROR: "cannot be dereferenced"
```

- What is s + 1? What is c + 1?
- What is s + s? What is c + c?

if/else

Executes one block if a test is true, another if false

```
if (test) {
    statement(s);
} else {
    statement(s);
}
```



Example:

```
double gpa = console.nextDouble();
if (gpa >= 2.0) {
    System.out.println("Welcome to Mars University!");
} else {
    System.out.println("Application denied.");
}
```

Relational expressions

• A test in an if is the same as in a for loop.

```
for (int i = 1; i <= 10; i++) { ... if (i <= 10) { ...
```

- These are boolean expressions.
- Tests use relational operators:

Operator	Meaning	Example	Value
==	equals	1 + 1 == 2	true
! =	does not equal	3.2 != 2.5	true
<	less than	10 < 5	false
>	greater than	10 > 5	true
<=	less than or equal to	126 <= 100	false
>=	greater than or equal to	5.0 >= 5.0	true

Logical operators: &&, | |,!

Conditions can be combined using logical operators:

Operator	Description	Example	Result
& &	and	(2 == 3) && (-1 < 5)	false
[]	or	(2 == 3) (-1 < 5)	true
!	not	! (2 == 3)	true

"Truth tables" for each, used with logical values p and q:

р	q	p && q	pllq
true	true	true	true
true	false	false	true
false	true	false	true
false	false	false	false

р	! p
true	false
false	true

Type boolean

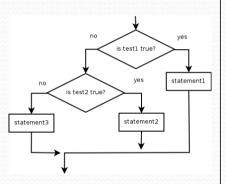
- boolean: A logical type whose values are true and false.
 - A test in an if, for, or while is a boolean expression.
 - You can create boolean variables, pass boolean parameters, return boolean values from methods, ...

```
boolean minor = (age < 21);
boolean expensive = iPhonePrice > 200.00;
boolean iLoveCS = true;
if (minor) {
    System.out.println("Can't purchase alcohol!");
}
if (iLoveCS || !expensive) {
    System.out.println("Buying an iPhone");
}
```

if/else Structures

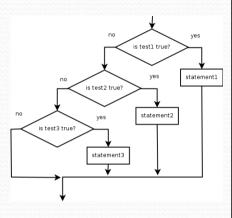
Exactly 1 path: (mutually exclusive)

```
if (test) {
    statement(s);
} else if (test) {
    statement(s);
} else {
    statement(s);
}
```



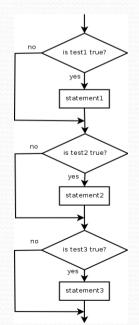
• 0 or 1 path:

```
if (test) {
    statement(s);
} else if (test) {
    statement(s);
} else if (test) {
    statement(s);
}
```



0, 1, or many paths: (independent tests, not exclusive)

```
if (test) {
    statement(s);
}
if (test) {
    statement(s);
}
if (test) {
    statement(s);
}
```



while loops

• while loop: Repeatedly executes its body as long as a logical test is true.

```
while (test) {
    statement(s);
}
```

Example:

```
int num = 1;
while (num <= 200) {
    System.out.print(num + " ");
    num = num * 2;
}
- OUTPUT:
1 2 4 8 16 32 64 128</pre>
```

```
execute the controlled statement(s)

execute statement after while loop
```

```
// initialization
// test
// update
```

do/while loops

• **do/while loop**: Executes statements repeatedly while a condition is true, testing it at the *end* of each repetition.

```
do {
    statement(s);
} while (test);

• Example:

// prompt until the user gets the right password
String phrase;
do {
    System.out.print("Password: ");
    phrase = console.next();
} while (!phrase.equals("abracadabra"));
```

The Random class

- A Random object generates pseudo-random* numbers.
 - Class Random is found in the java.util package.

```
import java.util.*;
```

Method name	Description
nextInt()	returns a random integer
nextInt(max)	returns a random integer in the range [0, max) in other words, 0 to max-1 inclusive
nextDouble()	returns a random real number in the range [0.0, 1.0)

- Example:

```
Random rand = new Random();
int randomNumber = rand.nextInt(10);  // 0-9
```

break

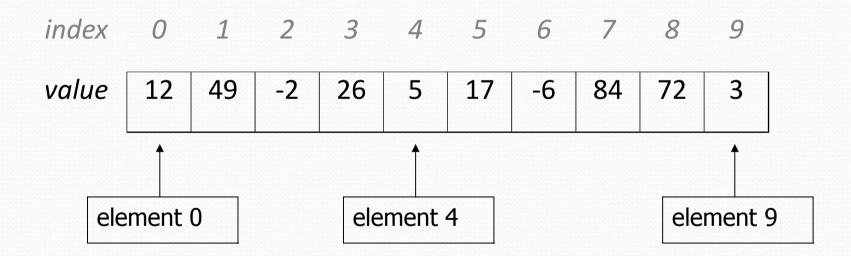
- break statement: Immediately exits a loop.
 - Can be used to write a loop whose test is in the middle.
 - Such loops are often called "forever" loops because their header's boolean test is often changed to a trivial true.

```
while (true) {
    statement(s);
    if (test) {
        break;
    }
    statement(s);
}
```

Some programmers consider break to be bad style.

Arrays

- array: object that stores many values of the same type.
 - element: One value in an array.
 - index: A 0-based integer to access an element from an array.



Array declaration

```
type[] name = new type[length];

• Example:
  int[] numbers = new int[10];
```

```
    index
    0
    1
    2
    3
    4
    5
    6
    7
    8
    9

    value
    0
    0
    0
    0
    0
    0
    0
    0
    0
```

Accessing elements

```
// access
name [index]
name[index] = value; // modify
   - Example:
   numbers[0] = 27;
   numbers[3] = -6;
   System.out.println(numbers[0]);
   if (numbers[3] < 0) {
       System.out.println("Element 3 is negative.");
       index 0 1 2 3 4 5 6 7 8
       value
            27
                0
                   0
                       -6
                          0
                              0
                                 0
                                    0
                                        0
                                           0
```

Out-of-bounds

- Legal indexes: between 0 and the array's length 1.
 - Reading or writing any index outside this range will throw an ArrayIndexOutOfBoundsException.

Example:

```
int[] data = new int[10];
System.out.println(data[0]);
                                      // okay
System.out.println(data[9]);
                                      // okay
System.out.println(data[-1]);
                                      // exception
                                      // exception
System.out.println(data[10]);
  index
  value
        0
            0
                0
                   0
                       0
                           0
                               0
                                  0
                                      0
                                          0
```

The length field

• An array's length field stores its number of elements.

```
name.length
```

```
for (int i = 0; i < numbers.length; i++) {
    System.out.print(numbers[i] + " ");
}
// output: 0 2 4 6 8 10 12 14</pre>
```

• It does not use parentheses like a String's .length().

Quick array initialization

```
type[] name = {value, value, ... value};
```

• Example:

```
int[] numbers = {12, 49, -2, 26, 5, 17, -6};

index 0 1 2 3 4 5 6

value 12 49 -2 26 5 17 -6
```

- Useful when you know what the array's elements will be.
- The compiler figures out the size by counting the values.

The Arrays class

• Class Arrays in package java.util has useful static methods for manipulating arrays:

Method name	Description
binarySearch(array, value)	returns the index of the given value in a sorted array (< 0 if not found)
equals(array1, array2)	returns true if the two arrays contain the same elements in the same order
fill(array, value)	sets every element in the array to have the given value
sort (array)	arranges the elements in the array into ascending order
toString(array)	returns a string representing the array, such as " $[10, 30, 17]$ "

Arrays as parameters

Declaration:

```
public type methodName(type[] name) {
• Example:
 public double average(int[] numbers) {
```

• Call:

```
methodName (arrayName) ;
```

• Example:

```
int[] scores = {13, 17, 12, 15, 11};
double avg = average(scores);
```

Arrays as return

Declaring: public type[] methodName(parameters) { Example: public int[] countDigits(int n) { int[] counts = new int[10]; return counts; Calling: type [] name = methodName (parameters); • Example: public static void main(String[] args) { int[] tally = countDigits(229231007); System.out.println(Arrays.toString(tally));

Value semantics (primitives)

- value semantics: Behavior where values are copied when assigned to each other or passed as parameters.
 - When one primitive variable is assigned to another, its value is copied.
 - Modifying the value of one variable does not affect others.

Reference semantics (objects)

- reference semantics: Behavior where variables actually store the address of an object in memory.
 - When one reference variable is assigned to another, the object is not copied; both variables refer to the same object.
 - Modifying the value of one variable will affect others.

Null

- null: A reference that does not refer to any object.
 - Fields of an object that refer to objects are initialized to null.
 - The elements of an array of objects are initialized to null.

```
String[] words = new String[5];
Point[] points = new Point[3];
                  index 0 1 2 3
   words
                        null
                            null
                  value
                                     null
                                null
                                         null
                  index 0
   points
                        null
                  value
                            null
                                null
```

Null pointer exception

- dereference: To access data or methods of an object with the dot notation, such as s.length().
 - It is illegal to dereference null (causes an exception).
 - null is not any object, so it has no methods or data.

```
String[] words = new String[5];
System.out.println("word is: " + words[0]);
words[0] = words[0].toUpperCase();
```

Output:

```
word is: null
Exception in thread "main"
java.lang.NullPointerException
    at Example.main(Example.java:8)
```

Classes and objects

- class: A program entity that represents either:
 - 1. A program / module, or
 - 2. A template for a new type of objects.
 - The Point class is a template for creating Point objects.

- object: An entity that combines state and behavior.
 - object-oriented programming (OOP): Programs that perform their behavior as interactions between objects.

Fields

- **field**: A variable inside an object that is part of its state.
 - Each object has its own copy of each field.
 - encapsulation: Declaring fields private to hide their data.

Declaration syntax:

```
private type name;

- Example:

public class Student {
   private String name;  // each object now has
   private double gpa;  // a name and gpa field
}
```

Instance methods

• instance method: One that exists inside each object of a class and defines behavior of that object.

```
public type name(parameters) {
    statements;
}

Example:
public void shout() {
    System.out.println("HELLO THERE!");
}
```

A Point class

```
public class Point {
  private int x;
  private int y;

// Changes the location of this Point object.
  public void draw(Graphics g) {
    g.fillOval(x, y, 3, 3);
    g.drawString("(" + x + ", " + y + ")", x, y);
  }
}
```

- Each Point object contains data fields named x and y.
- Each Point object contains a method named draw that draws that point at its current x/y position.

The implicit parameter

• implicit parameter:

The object on which an instance method is called.

- During the call pl.draw(g);
 the object referred to by pl is the implicit parameter.
- During the call p2.draw(g);
 the object referred to by p2 is the implicit parameter.
- The instance method can refer to that object's fields.
 - We say that it executes in the *context* of a particular object.
 - draw can refer to the x and y of the object it was called on.

Kinds of methods

- Instance methods take advantage of an object's state.
 - Some methods allow clients to access/modify its state.
- accessor: A method that lets clients examine object state.
 - Example: A distanceFromOrigin method that tells how far a Point is away from (0, 0).
 - Accessors often have a non-void return type.
- mutator: A method that modifies an object's state.
 - Example: A translate method that shifts the position of a Point by a given amount.

Constructors

constructor: Initializes the state of new objects.

```
public type(parameters) {
    statements;
}

- Example:
public Point(int initialX, int initialY) {
    x = initialX;
    y = initialY;
}
```

- runs when the client uses the new keyword
- does not specify a return type; implicitly returns a new object
- If a class has no constructor, Java gives it a default constructor with no parameters that sets all fields to 0.

toString method

• tells Java how to convert an object into a String

```
public String toString() {
    code that returns a suitable String;
}
- Example:
public String toString() {
    return "(" + x + ", " + y + ")";
}
```

• called when an object is printed/concatenated to a String:

```
Point p1 = new Point(7, 2);
System.out.println("p1: " + p1);
```

- Every class has a toString, even if it isn't in your code.
 - Default is class's name and a hex number: Point@9e8c34

this keyword

- this: A reference to the implicit parameter.
 - implicit parameter: object on which a method is called
- Syntax for using this:
 - To refer to a field:

```
this.field
```

– To call a method:

```
this.method(parameters);
```

To call a constructor from another constructor:

```
this (parameters);
```

Static methods

- static method: Part of a class, not part of an object.
 - shared by all objects of that class
 - good for code related to a class but not to each object's state
 - does not understand the implicit parameter, this;
 therefore, cannot access an object's fields directly
 - if public, can be called from inside or outside the class
- Declaration syntax:

```
public static type name(parameters) {
    statements;
}
```

Inheritance

- inheritance: A way to form new classes based on existing classes, taking on their attributes/behavior.
 - a way to group related classes
 - a way to share code between two or more classes

- One class can extend another, absorbing its data/behavior.
 - superclass: The parent class that is being extended.
 - subclass: The child class that extends the superclass and inherits its behavior.
 - Subclass gets a copy of every field and method from superclass

Inheritance syntax

```
public class name extends superclass {

• Example:

public class Secretary extends Employee {
    ...
}
```

Overriding methods

- **override**: To write a new version of a method in a subclass that replaces the superclass's version.
 - No special syntax required to override a superclass method.
 Just write a new version of it in the subclass.

```
public class Secretary extends Employee {
    // overrides getVacationForm in Employee
    public String getVacationForm() {
        return "pink";
    }
    ....
}
```

super keyword

• Subclasses can call overridden methods with super

```
super.method(parameters)
```

• Example:

```
public class LegalSecretary extends Secretary {
    public double getSalary() {
        double baseSalary = super.getSalary();
        return baseSalary + 5000.0;
    }
    ...
}
```

Polymorphism

- **polymorphism**: Ability for the same code to be used with different types of objects and behave differently with each.
 - Example: System.out.println can print any type of object.
 - Each one displays in its own way on the console.
- A variable of type T can hold an object of any subclass of T.

```
Employee ed = new LegalSecretary();
```

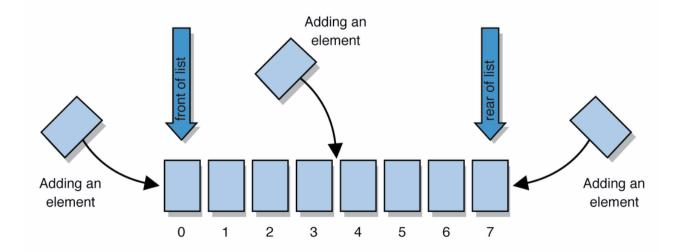
- You can call any methods from Employee on ed.
- You can not call any methods specific to Legal Secretary.
- When a method is called, it behaves as a LegalSecretary.

Collections and lists

collection: an object that stores data ("elements")

```
import java.util.*;  // to use Java's collections
```

- list: a collection of elements with 0-based indexes
 - elements can be added to the front, back, or elsewhere
 - a list has a size (number of elements that have been added)
 - in Java, a list can be represented as an ArrayList object



Idea of a list

- An ArrayList is like an array that resizes to fit its contents.
- When a list is created, it is initially empty.

[]

You can add items to the list. (By default, adds at end of list)

```
[hello, ABC, goodbye, okay]
```

- The list object keeps track of the element values that have been added to it, their order, indexes, and its total size.
- You can add, remove, get, set, ... any index at any time.

Type parameters (generics)

```
ArrayList<Type> name = new ArrayList<Type>();
```

- When constructing an ArrayList, you must specify the type of its elements in <>
 - This is called a *type parameter*; ArrayList is a *generic* class.
 - Allows the ArrayList class to store lists of different types.

```
ArrayList<String> names = new ArrayList<String>();
names.add("Marty Stepp");
names.add("Stuart Reges");
```

ArrayList methods

add (value)	appends value at end of list
add(index, value)	inserts given value just before the given index, shifting subsequent values to the right
clear()	removes all elements of the list
indexOf(value)	returns first index where given value is found in list (-1 if not found)
get(index)	returns the value at given index
remove(index)	removes/returns value at given index, shifting subsequent values to the left
set(index, value)	replaces value at given index with given value
size()	returns the number of elements in list
toString()	returns a string representation of the list such as "[3, 42, -7, 15]"

ArrayList vs. array

```
// construct
String[] names = new String[5];
names[0] = "Jessica";
                                           // store
String s = names[0];
                                           // retrieve
for (int i = 0; i < names.length; <math>i++) {
    if (names[i].startsWith("B")) { ... }
                                            // iterate
ArrayList<String> list = new ArrayList<String>();
list.add("Jessica");
                                            // store
String s = list.get(0);
                                           // retrieve
for (int i = 0; i < list.size(); i++) {
    if (list.get(i).startsWith("B")) { ... }
                                            // iterate
```

ArrayList as param/return

```
public void name(ArrayList<Type> name) {      // param
public ArrayList<Type> name(params)      // return
```

Example:

```
// Returns count of plural words in the given list.
public int countPlural(ArrayList<String> list) {
   int count = 0;
   for (int i = 0; i < list.size(); i++) {
       String str = list.get(i);
       if (str.endsWith("s")) {
            count++;
       }
   }
   return count;
}</pre>
```

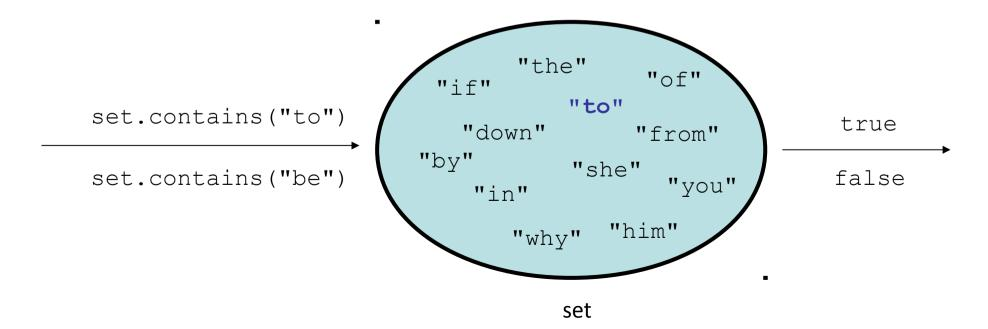
Throwing exceptions

```
throw new ExceptionType();
throw new ExceptionType("message");
```

- Generates an exception that will crash the program, unless it has code to handle ("catch") the exception.
- Common exception types:
 - ArithmeticException, ArrayIndexOutOfBoundsException, FileNotFoundException, IllegalArgumentException,
 IllegalStateException, IOException, NoSuchElementException, NullPointerException, RuntimeException,
 UnsupportedOperationException
- Why would anyone ever want a program to crash?

Sets

- **set**: A collection of unique values (no duplicates allowed) that can perform the following operations efficiently:
 - add, remove, search (contains)
 - We don't think of a set as having indexes; we just
 add things to the set in general and don't worry about order



Set implementation

- in Java, sets are represented by Set type in java.util
- Set is implemented by HashSet and TreeSet classes
 - HashSet: implemented using a "hash table" array;
 very fast: O(1) for all operations
 elements are stored in unpredictable order
 - TreeSet: implemented using a "binary search tree";
 pretty fast: O(log N) for all operations
 elements are stored in sorted order
 - LinkedHashSet: O(1) but stores in order of insertion; slightly slower than HashSet because of extra info stored

Set methods

```
List<String> list = new ArrayList<String>();
...
Set<Integer> set = new TreeSet<Integer>();  // empty
Set<String> set2 = new HashSet<String>(list);
```

can construct an empty set, or one based on a given collection

add (value)	adds the given value to the set
contains (value)	returns true if the given value is found in this set
remove (value)	removes the given value from the set
clear()	removes all elements of the set
size()	returns the number of elements in list
isEmpty()	returns true if the set's size is 0
toString()	returns a string such as "[3, 42, -7, 15]"

The "for each" loop

```
for (type name : collection) {
    statements;
}
```

Provides a clean syntax for looping over the elements of a Set,
 List, array, or other collection

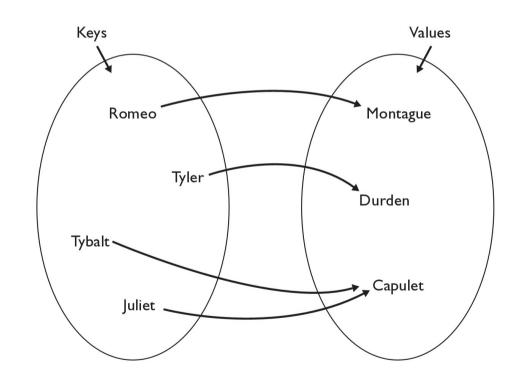
```
Set<Double> grades = new HashSet<Double>();
...

for (double grade : grades) {
    System.out.println("Student's grade: " + grade);
}
```

needed because sets have no indexes; can't get element i

Maps

- map: Holds a set of unique keys and a collection of values, where each key is associated with one value.
 - a.k.a. "dictionary", "associative array", "hash"
- basic map operations:
 - put(key, value): Adds a mapping from a key to a value.
 - get(key): Retrieves the
 value mapped to the key.
 - remove(key): Removes the given key and its mapped value.



myMap.get("Juliet") returns "Capulet"

Map implementation

- in Java, maps are represented by Map type in java.util
- Map is implemented by the HashMap and TreeMap classes
 - HashMap: implemented using an array called a "hash table"; extremely fast: O(1); keys are stored in unpredictable order
 - TreeMap: implemented as a linked "binary tree" structure; very fast: O(log N); keys are stored in sorted order
 - LinkedHashMap: O(1); keys are stored in order of insertion
- A map requires 2 type params: one for keys, one for values.

```
// maps from String keys to Integer values
Map<String, Integer> votes = new HashMap<String, Integer>();
```

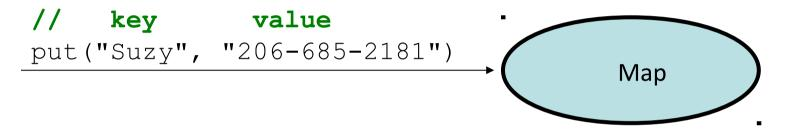
Map methods

put(key, value)	adds a mapping from the given key to the given value; if the key already exists, replaces its value with the given one
get(key)	returns the value mapped to the given key (null if not found)
containsKey(key)	returns true if the map contains a mapping for the given key
remove(key)	removes any existing mapping for the given key
clear()	removes all key/value pairs from the map
size()	returns the number of key/value pairs in the map
isEmpty()	returns true if the map's size is 0
toString()	returns a string such as "{a=90, d=60, c=70}"

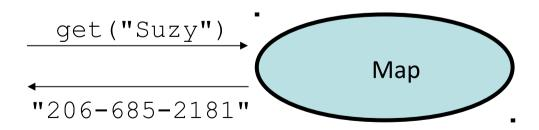
keySet()	returns a set of all keys in the map
values()	returns a collection of all values in the map
putAll(map)	adds all key/value pairs from the given map to this map
equals(map)	returns true if given map has the same mappings as this one

Using maps

- A map allows you to get from one half of a pair to the other.
 - Remembers one piece of information about every index (key).



- Later, we can supply only the key and get back the related value: Allows us to ask: What is Suzy's phone number?



keySet and values

- keySet method returns a Set of all keys in the map
 - can loop over the keys in a foreach loop
 - can get each key's associated value by calling get on the map

- values method returns a collection of all values in the map
 - can loop over the values in a foreach loop
 - no easy way to get from a value to its associated key(s)

The compareTo method

- The standard way for a Java class to define a comparison function for its objects is to define a compareTo method.
 - Example: in the String class, there is a method: public int compareTo(String other)
- A call of A.compareTo(B) will return:
 - a value < 0 if A comes "before" B in the ordering,
 - a value > 0 if A comes "after" B in the ordering,
 - or 0 if **A** and **B** are considered "equal" in the ordering.

Using compareTo

• compareTo can be used as a test in an if statement.

```
String a = "alice";
String b = "bob";
if (a.compareTo(b) < 0) { // true
    ...
}</pre>
```

Primitives	Objects	
if (a < b) {	if (a.compareTo(b) < 0) {	
if (a <= b) {	if (a.compareTo(b) <= 0) {	
if (a == b) {	if (a.compareTo(b) == 0) {	
if (a != b) {	if (a.compareTo(b) != 0) {	
if (a >= b) {	if (a.compareTo(b) >= 0) {	
if (a > b) {	if (a.compareTo(b) > 0) {	

compareTo and collections

 You can use an array or list of strings with Java's included binary search method because it calls compareTo internally.

```
String[] a = {"al", "bob", "cari", "dan", "mike"};
int index = Arrays.binarySearch(a, "dan"); // 3
```

• Java's TreeSet/Map use compareTo internally for ordering.

```
Set<String> set = new TreeSet<String>();
for (String s : a) {
    set.add(s);
}
System.out.println(s);
// [al, bob, cari, dan, mike]
```

Ordering our own types

- We cannot binary search or make a TreeSet/Map of arbitrary types, because Java doesn't know how to order the elements.
 - The program compiles but crashes when we run it.

Comparable

```
public interface Comparable<E> {
    public int compareTo(E other);
}
```

- A class can implement the Comparable interface to define a natural ordering function for its objects.
- A call to your compareTo method should return:
 a value < 0 if this object comes "before" the other object,
 a value > 0 if this object comes "after" the other object,
 or0 if this object is considered "equal" to the other.

• If you want multiple orderings, use a Comparator instead (see Ch. 13.1)

Comparable example

```
public class Point implements Comparable<Point> {
    private int x;
    private int y;
    // sort by x and break ties by y
    public int compareTo(Point other) {
        if (x < other.x) {
            return -1;
        \} else if (x > other.x) {
            return 1;
        } else if (y < other.y) {</pre>
            return -1; // same x, smaller y
        } else if (y > other.y) {
            return 1; // same x, larger y
        } else {
            return 0; // same x and same y
```

Collections class

Method name	Description	
binarySearch(list, value)	returns the index of the given value in a sorted list (< 0 if not found)	
copy(listTo, listFrom)	copies listFrom's elements to listTo	
<pre>emptyList(), emptyMap(), emptySet()</pre>	returns a read-only collection of the given type that has no elements	
fill(list, value)	sets every element in the list to have the given value	
max(collection), min(collection)	returns largest/smallest element	
replaceAll(list, old, new)	replaces an element value with another	
reverse(list)	reverses the order of a list's elements	
shuffle(list)	arranges elements into a random order	
sort(list)	arranges elements into ascending order	

Sorting methods in Java

• The Arrays and Collections classes in java.util have a static method sort that sorts the elements of an array/list

```
String[] words = {"foo", "bar", "baz", "ball"};
Arrays.sort(words);
System.out.println(Arrays.toString(words));
// [ball, bar, baz, foo]
List<String> words2 = new ArrayList<String>();
for (String word : words) {
    words2.add(word);
Collections.sort(words2);
System.out.println(words2);
// [ball, bar, baz, foo]
```

Recall: Inheritance

- inheritance: Forming new classes based on existing ones.
 - superclass: Parent class being extended.
 - subclass: Child class that inherits behavior from superclass.
 - gets a copy of every field and method from superclass
- override: To replace a superclass's method by writing a new version of that method in a subclass.

```
public class Lawyer extends Employee {
    // overrides getSalary in Employee; a raise!
    public double getSalary() {
        return 55000.00;
    }
}
```

The super keyword

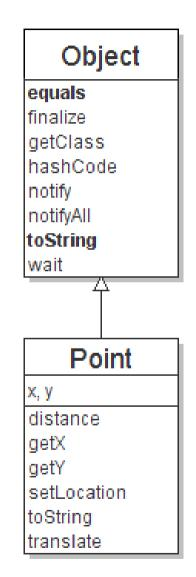
```
super.method(parameters)
super(parameters);
```

- Subclasses can call overridden methods/constructors with super

```
public class Lawyer extends Employee {
    private boolean passedBarExam;
    public Lawyer(int vacationDays, boolean bar) {
        super(vacationDays * 2);
        this.passedBarExam = bar;
    public double getSalary() {
        double baseSalary = super.getSalary();
        return baseSalary + 5000.00; // $5K raise
```

The class Object

- The class Object forms the root of the overall inheritance tree of all Java classes.
 - Every class is implicitly a subclass of Object
- The Object class defines several methods that become part of every class you write.
 For example:
 - public String toString()
 Returns a text representation of the object,
 usually so that it can be printed.



Object methods

method	description	
protected Object clone()	creates a copy of the object	
public boolean equals (Object o)	returns whether two objects have the same state	
protected void finalize ()	used for garbage collection	
<pre>public Class<?> getClass()</pre>	info about the object's type	
<pre>public int hashCode()</pre>	a code suitable for putting this object into a hash collection	
<pre>public String toString()</pre>	text representation of object	
<pre>public void notify() public void notifyAll() public void wait() public void wait()</pre>	methods related to concurrency and locking (seen later)	

– What does this list of methods tell you about Java's design?

Using the Object class

You can store any object in a variable of type Object.

```
Object o1 = new Point(5, -3);
Object o2 = "hello there";
```

• You can write methods that accept an Object parameter.

```
public void checkNotNull(Object o) {
   if (o != null) {
      throw new IllegalArgumentException();
   }
```

You can make arrays or collections of Objects.

```
Object[] a = new Object[5];
a[0] = "hello";
a[1] = new Random();
List<Object> list = new ArrayList<Object>();
```

Recall: comparing objects

- The == operator does not work well with objects.
 - It compares references, not objects' state.
 - It produces true only when you compare an object to itself.

```
Point p1 = new Point(5, 3);
Point p2 = new Point(5, 3);
Point p3 = p2;

// p1 == p2 is false;
// p1 == p3 is false;
// p2 == p3 is true

p2

// p1.equals(p2)?
// p2.equals(p3)?
p3

x 5 y 3
...
x 5 y 3
...
x 5 y 3
...
x 5 y 3
```

Default equals method

• The Object class's equals implementation is very simple:

```
public class Object {
    ...
    public boolean equals(Object o) {
        return this == o;
    }
}
```

- However:
 - When we have used equals with various objects, it didn't behave like
 ==. Why not? if (str1.equals(str2)) { ...
 - The Java API documentation for equals is elaborate. Why?

Implementing equals

```
public boolean equals(Object name) {
    statement(s) that return a boolean value;
}
```

- The parameter to equals must be of type Object.
- Having an Object parameter means any object can be passed.
 - If we don't know what type it is, how can we compare it?

Casting references

```
Object o1 = new Point(5, -3);
Object o2 = "hello there";

((Point) o1).translate(6, 2);  // ok
int len = ((String) o2).length(); // ok
Point p = (Point) o1;
int x = p.getX();  // ok
```

- Casting references is different than casting primitives.
 - Really casting an Object reference into a Point reference.
 - Doesn't actually change the object that is referred to.
 - Tells the compiler to assume that o1 refers to a Point object.

The instanceof keyword

```
if (variable instanceof type) {
    statement(s);
}
```

- Asks if a variable refers to an object of a given type.
 - Used as a boolean test.

```
String s = "hello";
Point p = new Point();
```

expression		result
S	instanceof Point	false
S	instanceof String	true
р	instanceof Point	true
р	instanceof String	false
р	instanceof Object	true
S	instanceof Object	true
ทเ	ıll instanceof String	false
ทเ	ıll instanceof Object	false

equals method for Points

```
// Returns whether o refers to a Point object with
// the same (x, y) coordinates as this Point.
public boolean equals(Object o) {
   if (o instanceof Point) {
        // o is a Point; cast and compare it
        Point other = (Point) o;
        return x == other.x && y == other.y;
   } else {
        // o is not a Point; cannot be equal
        return false;
   }
}
```

More about equals

Equality is expected to be reflexive, symmetric, and transitive:

```
a.equals(a) is true for every object a
a.equals(b) ↔ b.equals(a)
(a.equals(b) && b.equals(c)) ↔ a.equals(c)
```

No non-null object is equal to null:

```
a.equals (null) is false for every object a
```

Two sets are equal if they contain the same elements:

```
Set<String> set1 = new HashSet<String>();
Set<String> set2 = new TreeSet<String>();
for (String s : "hi how are you".split(" ")) {
    set1.add(s); set2.add(s);
}
System.out.println(set1.equals(set2)); // true
```

The hashCode method

```
public int hashCode()
```

Returns an integer hash code for this object, indicating its preferred to place it in a hash table / hash set.

Allows us to store non-int values in a hash set/map:

```
public static int hashFunction(Object o) {
    return Math.abs(o.hashCode()) % elements.length;
}
```

- How is hashCode implemented?
 - Depends on the type of object and its state.
 - Example: a String's hashCode adds the ASCII values of its letters.
 - You can write your own hashCode methods in classes you write.
 - All classes come with a default version based on memory address.

Polymorphism

- **polymorphism**: Ability for the same code to be used with different types of objects and behave differently with each.
- A variable or parameter of type T can refer to any subclass of T.

```
Employee ed = new Lawyer();
Object otto = new Secretary();
```

- When a method is called on ed, it behaves as a Lawyer.
 - You can call any Employee methods on ed. You can call any Object methods on otto.
 - You can not call any Lawyer-only methods on ed (e.g. sue).
 You can not call any Employee methods on otto (e.g. getHours).

Polymorphism examples

You can use the object's extra functionality by casting.

You can't cast an object into something that it is not.

```
Object otto = new Secretary();
System.out.println(otto.toString());  // ok
otto.getVacationDays();  // compiler error
((Employee) otto).getVacationDays();  // ok
((Lawyer) otto).sue();  // runtime error
```